Emmet County Road Commission

BASIC FINANCIAL STATEMENTS

December 31, 2022

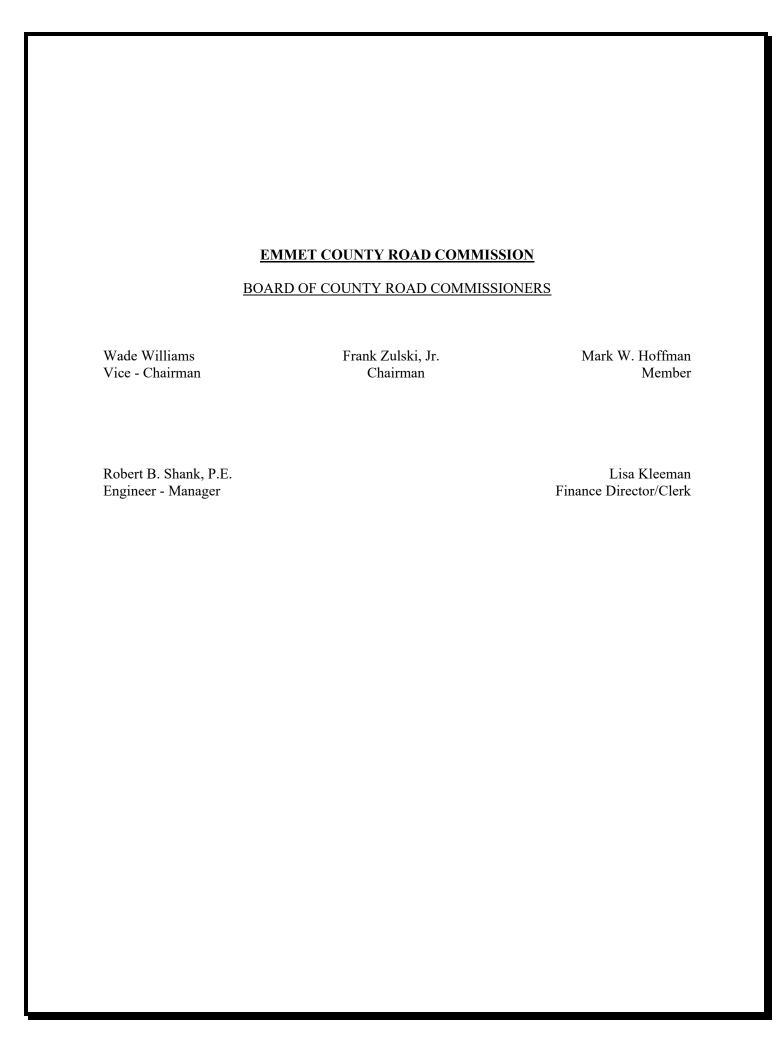


TABLE OF CONTENTS

	Page
Independent Auditor's Report	1
Management's Discussion and Analysis	4
Basic Financial Statements:	
Statement of Net Position	10
Statement of Activities	11
Balance Sheet	12
Reconciliation of the Balance Sheet Fund Balance to the Statement of Net Position	13
Statement of Revenues, Expenditures, and Changes in Fund Balance	14
Reconciliation of the Statement of Revenues, Expenditures, and Changes in Fund Balance of Governmental Fund to the Statement of Activities	15
Notes to Financial Statements	16
Required Supplementary Information:	
Employee Retirement and Benefit System: Schedules of Funding Progress	30
Budgetary Comparison Schedule: Statement of Revenues Statement of Expenditures	
Supplementary Information:	
Analysis of Changes in Fund Balances Analysis of Revenues Analysis of Expenditures	35
Report on Compliance:	
Independent Auditor's Report on Internal Control over Financial Reporting and on Compliance and Other Matters Based on an Audit of Financial Statements Performed in Accordance with Government Auditing Standards	37
Schedule of Findings and Responses	



ANDERSON, TACKMAN & COMPANY, PLC

CERTIFIED PUBLIC ACCOUNTANTS

KINROSS OFFICE

KENNETH A. TALSMA, CPA, PRINCIPAL AMBER N. MACK, CPA, PRINCIPAL

LESLIE A. BOHN, CPA TORI N. KRUISE, CPA MEMBER AICPA DIVISION FOR CPA FIRMS

MEMBER MACPA

OFFICES IN MICHIGAN

INDEPENDENT AUDITOR'S REPORT

Board of County Road Commissioners Emmet County Road Commission 2265 E. Hathaway Road Harbor Springs, Michigan 49740

Report on the Audit of the Financial Statements

Opinions

We have audited the accompanying financial statements of the governmental activities, major fund and the aggregate remaining fund information of the Emmet County Road Commission (a component unit of Emmet County, Michigan) as of and for the year ended December 31, 2022, and related notes to the financial statements, which collectively comprise the Emmet County Road Commission's basic financial statements as listed in the table of contents.

In our opinion, the accompanying financial statements referred to above present fairly, in all material respects, the respective financial position of the governmental activities, major fund and the aggregate remaining fund information of the Emmet County Road Commission, as of December 31, 2022, and the respective changes in financial position, for the year then ended in accordance with accounting principles generally accepted in the United States of America.

Basis for Opinions

We conducted our audit in accordance with auditing standards generally accepted in the United States of America and the standards applicable to financial audits contained in *Government Auditing Standards*, issued by the Comptroller General of the United States. Our responsibilities under those standards are further described in the Auditor's Responsibilities for the Audit of the Financial Statements section of our report. We are required to be independent of the Emmet County Road Commission and to meet our other ethical responsibilities, in accordance with the relevant ethical requirements relating to our audit. We believe that the audit evidence we have obtained is sufficient and appropriate to provide a basis for our audit opinions.

Responsibilities of Management for the Financial Statements

Management is responsible for the preparation and fair presentation of the financial statements in accordance with accounting principles generally accepted in the United States of America, and for the design, implementation, and maintenance of internal control relevant to the preparation and fair presentation of financial statements that are free from material misstatement, whether due to fraud or error.

In preparing the financial statements, management is required to evaluate whether there are conditions or events, considered in the aggregate, that raise substantial doubt about the Emmet County Road Commission's ability to continue as a going concern for twelve months beyond the financial statement date, including any currently known information that may raise substantial doubt shortly thereafter.

Auditor's Responsibilities for the Audit of the Financial Statements

Our objectives are to obtain reasonable assurance about whether the financial statements as a whole are free from material misstatement, whether due to fraud or error, and to issue an auditor's report that includes our opinions. Reasonable assurance is a high level of assurance but is not absolute assurance and therefore is not a guarantee that an audit conducted in accordance with generally accepted auditing standards and *Government Auditing Standards* will always detect a material misstatement when it exists. The risk of not detecting a material misstatement resulting from fraud is higher than for one resulting from error, as fraud may involve collusion, forgery, intentional omissions, misrepresentations, or the override of internal control. Misstatements are considered material if there is a substantial likelihood that, individually or in the aggregate, they would influence the judgment made by a reasonable user based on the financial statements.

In performing an audit in accordance with generally accepted auditing standards and *Government Auditing Standards*, we:

- Exercise professional judgement and maintain professional skepticism throughout the audit.
- Identify and assess the risks of material misstatement of the financial statements whether due to fraud or error, and design and perform audit procedures responsive to those risks. Such procedures include examining, on a test basis, evidence regarding the amounts and disclosures in the financial statements.
- Obtain an understanding of internal control relevant to the audit in order to design audit procedure that are
 appropriate in the circumstances, but not for the purpose of expressing an opinion on the effectiveness of the
 Emmet County Road Commission's internal control. Accordingly, no such opinion is expressed.
- Evaluate the appropriateness of accounting policies used and the reasonableness of significant accounting estimates made by management, as well as evaluate the overall presentation of the financial statements.
- Conclude whether, in our judgment, there are conditions or events, considered in the aggregate, that raise substantial doubt about the Emmet County Road Commission's ability to continue as a going concern for a reasonable period of time.

We are required to communicate with those charged with governance regarding, among other matters, the planned scope and timing of the audit, significant audit findings, and certain internal control-related matters that we identified during the audit.

Required Supplementary Information

Accounting principles generally accepted in the United States of America require that the management's discussion and analysis, employee retirement and benefit systems, and budgetary comparison information on pages 4 through 9, pages 30 through 31 and pages 32 through 33 be presented to supplement the basic financial statements. Such information is the responsibility of management and, although not a part of the basic financial statements, is required by the Governmental Accounting Standards Board, who considers it to be an essential part of financial reporting for placing the basic financial statements in an appropriate operational, economic, or historical context. We have applied certain limited procedures to the required supplementary information in accordance with auditing standards generally accepted in the United States of America, which consisted of inquires of management about the methods of preparing the information and comparing the information for consistency with management's responses to our inquires, the basic financial statements, and other knowledge we obtained during our audit of the basic financial statements. We do not express an opinion or provide any assurance on the information because the limited procedures do not provide us with sufficient evidence to express an opinion or provide any assurance.

Supplementary Information

Our audit was conducted for the purpose of forming opinions on the financial statements that collectively comprise the Emmet County Road Commission's basic financial statements. The analysis schedules are presented for purposes of additional analysis and are not a required part of the basic financial statements. Such information is the responsibility of management and was derived from and relates directly to the underlying accounting and other records used to prepare the basic financial statements. The information has been subjected to the auditing procedures applied in the audit of the basic financial statements and certain additional procedures, including comparing and reconciling such information directly to the underlying accounting and other records used to prepare the basic financial statements or to the basic financial statements themselves, and other additional procedures in accordance with auditing standard generally accepted in the United States of America. In our opinion, the analysis schedules are fairly stated, in all material respects, in relation to the basic financial statements as a whole.


Other Reporting Required by Government Auditing Standards

In accordance with *Government Auditing Standards*, we have also issued our report dated April 24, 2023 on our consideration of the Emmet County Road Commission's internal control over financial reporting and on our tests of its compliance with certain provisions of laws, regulations, contracts and grant agreements and other matters. The purpose of that report is solely to describe the scope of our testing of internal control over financial reporting and compliance and the results of that testing, and not to provide an opinion on the effectiveness of the Emmet County Road Commission's internal control over financial reporting or on compliance. That report is an integral part of an audit performed in accordance with *Government Auditing Standards* in considering the Emmet County Road Commission's internal control over financial reporting and compliance.

Anderson, Tackman & Company, PLC Certified Public Accountants Kincheloe, Michigan

anderson Jackman Co. PSC

April 24, 2023



Using This Annual Report

The Emmet County Road Commission's discussion and analysis is designed to: (a) assist the reader in focusing on significant financial issues; (b) provide an overview of the road commission's financial activity; (c) identify changes in the Road Commission's financial position (its ability to address the next and subsequent year challenges); (d) identify any material deviations from the approved budget; and (e) identify any issues or concerns.

Reporting the Road Commission as a Whole

The statement of net position and the statement of activities report information about the Road Commission as a whole and about its activities in a way that helps answer the question of whether the Road Commission as a whole is better off or worse off as a result of the year's activities. These statements include all assets, deferred outflows, liabilities and deferred inflows using the accrual basis of accounting, which is similar to the accounting method, used by most private-sector companies. All of the year's revenues and expenses are taken into account regardless of when cash is received or paid.

The two statements mentioned above, report the Road Commission's net position and the changes in them. The reader can think of the Road Commission's net position (the difference between assets, deferred outflows, liabilities, and deferred inflows) as one way to measure the Road Commission's financial health or financial position. Over time, increases or decreases in the Road Commission's net position is one indicator of whether its financial health is improving or deteriorating.

Reporting the Road Commission's Major Fund

Our analysis of the Road Commission's major fund begins on page 12. The fund financial statements begin on page 34 and provide detailed information about the major fund. The Road Commission currently has only one fund, the general operations fund, in which all of the Road Commission's activities are accounted. The general operations fund is a governmental fund type.

• Governmental funds focus on how money flows into and out of this fund and the balances left at year end that are available for spending. This fund is reported using an accounting method called modified accrual accounting, which measures cash and all other financial assets that can readily be converted to cash. The governmental fund statements provide a detailed short-term view of the Road Commission's general governmental operations and the basic service it provides. Governmental fund information helps the reader to determine whether there are more or fewer financial resources that can be spent in the near future to finance the Road Commission's services. We describe the relationship (or differences) between governmental activities (reported in the statement of net position and the statement of activities) and the governmental fund in a reconciliation following the fund financial statements.

The Road Commission as a Whole

The Road Commission's net position increased approximately 11% from \$58,259,471 to \$64,905,113 for the year ended December 31, 2022. The net position and change in net position are summarized below.

Unrestricted net position (deficit), those items restricted mainly for Act 51 purposes, improved by \$1,049,828. The primary reason was an increase in other sources. Also, it is important for the reader to realize that the increase in capital assets is largely a result of Road Commission infrastructure assets.

Net position as of the years ended December 31, 2022 and 2021 are as follows:

	Governmental Activities		
	2022	2021	
Current and Other Assets Capital Assets	\$ 4,796,295 68,427,895	\$ 3,801,284 62,743,506	
Capital Assets	08,427,893	02,743,300	
Total Assets	73,224,190	66,544,790	
Deferred Outflows of Resources	1,118,772	_	
Current Liabilities	1,838,840	1,096,435	
Other Liabilities	7,535,310	5,612,715	
Total Liabilities	9,374,150	6,709,150	
Deferred Inflows of Resources	63,699	1,576,169	
Net Position:			
Net Investment in Capital Assets	65,668,615	60,072,801	
Unrestricted (Deficit) for County Road	(763,502)	(1,813,330)	
Total Net Position	\$ 64,905,113	\$ 58,259,471	

A summary of changes in net position for the years ended December 31, 2022 and 2021 are as follows:

	Governmental Activities	
	2022	2021
Program Revenues:		
Charges for Services	\$ 5,011,070	\$ 5,437,517
Operating Grants and Contributions	7,698,929	6,134,815
Capital Grants and Contributions	4,593,366	5,157,656
Interest Earnings	2,319	279
General Revenues:		
Gain (Loss) on Equipment Disposal	165,780	141,266
Total Revenues	17,471,464	16,871,533
Program Expenses:		
Primary Road Maintenance	2,021,767	1,951,726
Local Road Maintenance	2,352,399	2,213,536
State Trunkline Maintenance	2,365,470	3,198,073
Net Equipment Expense	300,527	370,591
Net Administrative Expense	768,275	581,958
Other	2,941,340	2,477,568
Interest	76,044	(404,212)
Total Expenses	10,825,822	10,389,240
Changes in Net Position	6,645,642	6,482,293
Beginning, Net Position	58,259,471	51,777,178
Ending, Net Position	\$ 64,905,113	\$ 58,259,471

The Road Commission's Fund

The Road Commission's general operations fund is used to control the expenditures of Michigan Transportation Fund monies distributed to the County which are earmarked by law for road and highway purposes.

For the year ended December 31, 2022, the fund balance as listed on page 14 of the general operating fund increased \$975,209 as compared to an increase of \$693,809 in the fund balance for the year ended December 31, 2021.

Total revenues were \$18,091,405, an increase of \$856,092 as compared to last year. This change in revenues resulted primarily from an increase in local unit funding.

Total expenditures were \$17,116,196, an increase of \$574,692 as compared to last year. This change in expenditures is primarily a decrease in capital outlay and local road costs in the current year.

Budgetary Highlights

Prior to the beginning of any year, the Road Commission's budget is compiled based upon certain assumptions and facts available at that time. During the year, the Road Commission board acts to amend its budget to reflect changes in these original assumptions, facts and/or economic conditions that were unknown at the time the original budget were compiled. In addition, by policy, the board reviews and authorizes large expenditures when requested throughout the year.

The final revenue budget for 2022 was lower than the actual receipts by \$464,142. This was due, in part, to the projection of other revenues.

Road Commission final expenditures were projected at \$17,278,413 while actual expenditures were \$17,116,196. This resulted in total expenditures under budget by \$162,217. The largest share of the variance was from equipment expense.

Capital Asset and Debt Administration

Capital Assets

As of December 31, 2022, and 2021 the Road Commission had invested in capital assets as follows:

	2022	2021
Capital Assets Not Being Depreciated Construction in Progress Land and Infrastructure Improvements	\$ 82,922 19,465,411	\$ 258,246 18,908,472
Total Capital Assets Not Being Depreciated	19,548,333	19,166,718
Capital Assets Being Depreciated Buildings and Improvements Road Equipment Other Equipment and Assets Infrastructure	6,394,628 11,286,565 874,746 63,114,228	6,388,560 10,366,580 874,746 55,927,231
Total Capital Assets Being Depreciated	81,670,167	73,557,117
Total Accumulated Depreciation	(32,790,605)	(29,980,329)
Total Net Capital Assets	\$ 68,427,895	<u>\$ 62,743,506</u>
Prior and current year's major additions included the following: Improvements and Construction in Progress Various Resurfacing Projects Trucks/Equipment/Buildings	\$ 619,087 \$ 7,893,067 \$ 1,078,959	\$ 1,000,466 \$ 7,258,050 \$ 517,430

Debt Administration

The Road Commission has total long-term debt obligations in the amount of \$3,174,099. The Road Commission has a net pension liability in the amount of \$4,899,257. Debt payments are indicated in Note 9 of the "Notes to Financial Statements" section.

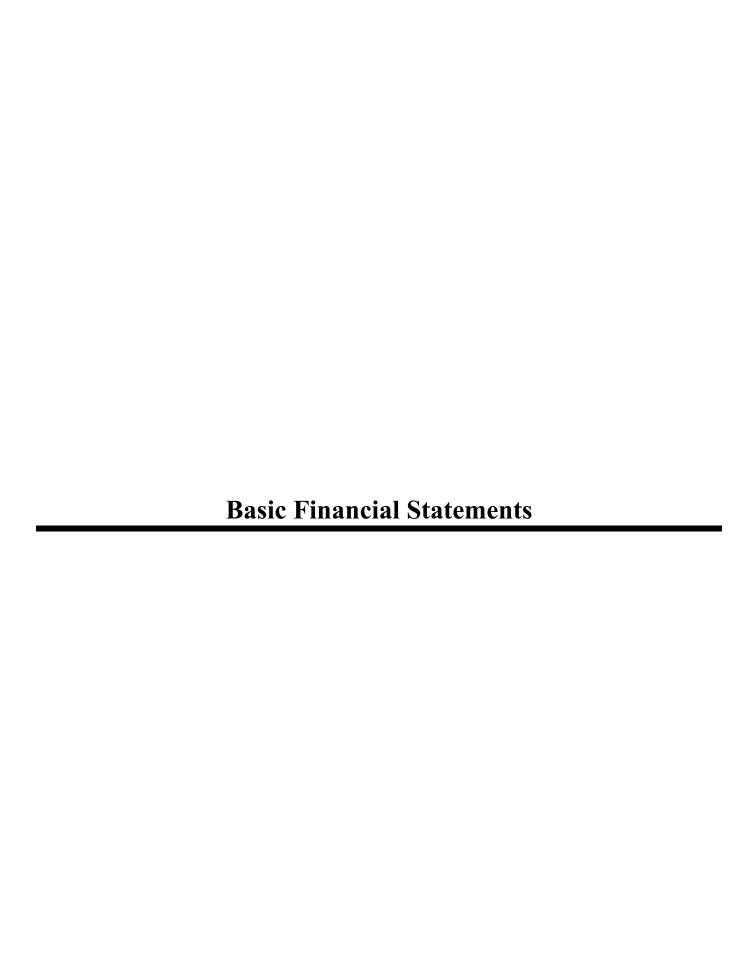
Economic Factors and Next Year's Budget

The Board of County Road Commissioner's considered many factors when setting the fiscal year 2023 budget. One of the factors is the economy. The Road Commission derives approximately 42% of its revenues from the fuel tax collected. The economic changes have resulted in stable consumption of fuel and consequently stable Michigan Transportation Funds to be distributed.

The Board realized, and the reader should understand, that there are not sufficient funds available to repair and/or rebuild every road in Emmet County's transportation system. Therefore, the board attempts to spend the public's money wisely and equitably and in the best interest of the motoring public and the citizens of Emmet County.

Contacting the Road Commission's Financial Management

This financial report is designed to provide the motoring public, citizens and other interested parties with a general overview of the road commission's finances and to show the road commission's accountability for the money it receives. If you have any questions about this report or need additional financial information, contact the Emmet County Road Commission administrative offices at 2265 E. Hathaway Road, Harbor Springs, Michigan.



Statement of Net Position December 31, 2022

Cash and Equivalents \$ 1,404,189 Accounts Receivable: **** Michigan Transportation Fund 1,346,406 State Trunkline Maintenance 291,041 Due on County Road Agreements 241,155 State Transportation - Other 8,621 Sundry Accounts 553,684 Inventories: *** Road Materials 445,224 Equipment, Parts and Materials 374,340 Prepaid Items 131,635 Capital Assets (Not Depreciated) 19,548,333 Capital Assets (Not Depreciated) 48,879,562 Total Assets 73,224,190 DEFERRED OUTFLOWS OF RESOURCES Pension investment earnings 1,118,772 LIABILITIES Accounts Payable 744,635 Accounts Payable 744,635 Accounts Payable 11,015 Notes & Bonds Payable - Due within one year 538,046 Notes & Bonds Payable - Due within one year 538,046 Notes & Bonds Payable - Due in more than one year 2,221,234 Vested Employee Benefits - Due in more than one yea	ASSETS	
Michigan Transportation Fund 1,346,406 State Trunkline Maintenance 291,041 Due on County Road Agreements 241,155 State Transportation - Other 8,621 Sundry Accounts 553,684 Inventories: 8 Road Materials 445,224 Equipment, Parts and Materials 131,635 Capital Assets (Not Depreciated) 19,548,333 Capital Assets (Not Depreciated) 19,548,333 Capital Assets (Net of Accumulated Depreciation) 48,879,562 Total Assets 73,224,190 DEFERRED OUTFLOWS OF RESOURCES Pension investment earnings 1,118,772 LIABILITIES 1 Accounts Payable 744,635 Accrued Liabilities 138,983 Advances 406,161 Interest Payable 11,015 Notes & Bonds Payable - Due within one year 2,221,234 Vested Employee Benefits - Due in more than one year 4,899,257 Total Liabilities 9,374,150 DEFERRED INFLOWS OF RESOURCES Other Grants 63,699	Cash and Equivalents	\$ 1,404,189
State Trunkline Maintenance 291,041 Due on County Road Agreements 241,155 State Transportation - Other 8,621 Sundry Accounts 553,684 Inventories: **** Road Materials 445,224 Equipment, Parts and Materials 374,340 Prepaid Items 131,635 Capital Assets (Not Depreciated) 19,548,333 Capital Assets (Net of Accumulated Depreciation) 48,879,562 Total Assets 73,224,190 DEFERRED OUTFLOWS OF RESOURCES Pension investment earnings 1,118,772 LIABILITIES Accounts Payable 744,635 Accounts Payable 744,635 Accounts Payable 11,015 Notes & Bonds Payable - Due within one year 538,046 Notes & Bonds Payable - Due within one year 2,221,234 Vested Employee Benefits - Due in more than one year 4,899,257 Total Liabilities 9,374,150 DEFERRED INFLOWS OF RESOURCES Other Grants 63,699 NET POSITION	Accounts Receivable:	
Due on County Road Agreements 241,155 State Transportation - Other 8,621 Sundry Accounts 553,684 Inventories:	Michigan Transportation Fund	1,346,406
State Transportation - Other 8,621 Sundry Accounts 553,684 Inventories: **** Road Materials 445,224 Equipment, Parts and Materials 374,340 Prepaid Items 131,635 Capital Assets (Not Depreciated) 19,548,333 Capital Assets (Net of Accumulated Depreciation) 48,879,562 Total Assets 73,224,190 DEFERRED OUTFLOWS OF RESOURCES Pension investment earnings 1,118,772 LIABILITIES Accounts Payable 744,635 Accrued Liabilities 138,983 Advances 406,161 Interest Payable 11,015 Notes & Bonds Payable - Due within one year 538,046 Notes & Bonds Payable - Due in more than one year 2,221,234 Vested Employee Benefits - Due in more than one year 414,819 Net Pension Liability - Due in more than one year 4,899,257 Total Liabilities 9,374,150 DEFERRED INFLOWS OF RESOURCES Other Grants 63,699	State Trunkline Maintenance	291,041
Sundry Accounts 553,684 Inventories: 445,224 Road Materials 374,340 Prepaid Items 131,635 Capital Assets (Not Depreciated) 19,548,333 Capital Assets (Net of Accumulated Depreciation) 48,879,562 Total Assets 73,224,190 DEFERRED OUTFLOWS OF RESOURCES Pension investment earnings 1,118,772 LIABILITIES Accounts Payable 744,635 Accrued Liabilities 138,983 Advances 406,161 Interest Payable 11,015 Notes & Bonds Payable - Due within one year 538,046 Notes & Bonds Payable - Due in more than one year 2,221,234 Vested Employee Benefits - Due in more than one year 4,899,257 Total Liabilities 9,374,150 DEFERRED INFLOWS OF RESOURCES Other Grants 63,699 NET POSITION	Due on County Road Agreements	241,155
Inventories: 445,224 Road Materials 374,340 Equipment, Parts and Materials 131,635 Capital Assets (Not Depreciated) 19,548,333 Capital Assets (Net of Accumulated Depreciation) 48,879,562 Total Assets 73,224,190 DEFERRED OUTFLOWS OF RESOURCES Pension investment earnings 1,118,772 LIABILITIES 2 Accounts Payable 744,635 Accorned Liabilities 138,983 Advances 406,161 Interest Payable 11,015 Notes & Bonds Payable - Due within one year 538,046 Notes & Bonds Payable - Due in more than one year 2,221,234 Vested Employee Benefits - Due in more than one year 414,819 Net Pension Liability - Due in more than one year 4,899,257 Total Liabilities 9,374,150 DEFERRED INFLOWS OF RESOURCES Other Grants 63,699	State Transportation - Other	8,621
Road Materials 445,224 Equipment, Parts and Materials 374,340 Prepaid Items 131,635 Capital Assets (Not Depreciated) 19,548,333 Capital Assets (Net of Accumulated Depreciation) 48,879,562 Total Assets 73,224,190 DEFERRED OUTFLOWS OF RESOURCES Pension investment earnings 1,118,772 LIABILITIES Accounts Payable 744,635 Accrued Liabilities 138,983 Advances 406,161 Interest Payable 11,015 Notes & Bonds Payable - Due within one year 538,046 Notes & Bonds Payable - Due in more than one year 2,221,234 Vested Employee Benefits - Due in more than one year 414,819 Net Pension Liability - Due in more than one year 4,899,257 Total Liabilities 9,374,150 DEFERRED INFLOWS OF RESOURCES Other Grants 63,699 NET POSITION	Sundry Accounts	553,684
Equipment, Parts and Materials 374,340 Prepaid Items 131,635 Capital Assets (Not Depreciated) 19,548,333 Capital Assets (Net of Accumulated Depreciation) 48,879,562 Total Assets 73,224,190 DEFERRED OUTFLOWS OF RESOURCES Pension investment earnings 1,118,772 LIABILITIES 2 Accounts Payable 744,635 Accrued Liabilities 138,983 Advances 406,161 Interest Payable 11,015 Notes & Bonds Payable - Due within one year 538,046 Notes & Bonds Payable - Due in more than one year 2,221,234 Vested Employee Benefits - Due in more than one year 414,819 Net Pension Liability - Due in more than one year 4,899,257 Total Liabilities 9,374,150 DEFERRED INFLOWS OF RESOURCES Other Grants 63,699	Inventories:	
Prepaid Items 131,635 Capital Assets (Not Depreciated) 19,548,333 Capital Assets (Net of Accumulated Depreciation) 48,879,562 Total Assets 73,224,190 DEFERRED OUTFLOWS OF RESOURCES Pension investment earnings 1,118,772 LIABILITIES Accounts Payable 744,635 Accrued Liabilities 138,983 Advances 406,161 Interest Payable 11,015 Notes & Bonds Payable - Due within one year 538,046 Notes & Bonds Payable - Due in more than one year 2,221,234 Vested Employee Benefits - Due in more than one year 414,819 Net Pension Liability - Due in more than one year 4,899,257 Total Liabilities 9,374,150 DEFERRED INFLOWS OF RESOURCES Other Grants 63,699 NET POSITION	Road Materials	445,224
Capital Assets (Not Depreciated) 19,548,333 Capital Assets (Net of Accumulated Depreciation) 48,879,562 Total Assets 73,224,190 DEFERRED OUTFLOWS OF RESOURCES Pension investment earnings 1,118,772 LIABILITIES Accounts Payable 744,635 Accrued Liabilities 138,983 Advances 406,161 Interest Payable 11,015 Notes & Bonds Payable - Due within one year 538,046 Notes & Bonds Payable - Due in more than one year 2,221,234 Vested Employee Benefits - Due in more than one year 414,819 Net Pension Liability - Due in more than one year 4,899,257 Total Liabilities 9,374,150 DEFERRED INFLOWS OF RESOURCES Other Grants 63,699 NET POSITION	Equipment, Parts and Materials	374,340
Capital Assets (Net of Accumulated Depreciation) 48,879,562 Total Assets 73,224,190 DEFERRED OUTFLOWS OF RESOURCES Pension investment earnings 1,118,772 LIABILITIES Accounts Payable 744,635 Accrued Liabilities 138,983 Advances 406,161 Interest Payable 11,015 Notes & Bonds Payable - Due within one year 538,046 Notes & Bonds Payable - Due in more than one year 2,221,234 Vested Employee Benefits - Due in more than one year 414,819 Net Pension Liability - Due in more than one year 4,899,257 Total Liabilities 9,374,150 DEFERRED INFLOWS OF RESOURCES Other Grants 63,699	Prepaid Items	131,635
Total Assets 73,224,190 DEFERRED OUTFLOWS OF RESOURCES Pension investment earnings 1,118,772 LIABILITIES Accounts Payable 744,635 Accrued Liabilities 138,983 Advances 406,161 Interest Payable 11,015 Notes & Bonds Payable - Due within one year 538,046 Notes & Bonds Payable - Due in more than one year 2,221,234 Vested Employee Benefits - Due in more than one year 414,819 Net Pension Liability - Due in more than one year 4,899,257 Total Liabilities 9,374,150 DEFERRED INFLOWS OF RESOURCES Other Grants 63,699	Capital Assets (Not Depreciated)	19,548,333
DEFERRED OUTFLOWS OF RESOURCES Pension investment earnings 1,118,772 LIABILITIES Accounts Payable 744,635 Accrued Liabilities 138,983 Advances 406,161 Interest Payable 11,015 Notes & Bonds Payable - Due within one year 538,046 Notes & Bonds Payable - Due in more than one year 2,221,234 Vested Employee Benefits - Due in more than one year 414,819 Net Pension Liabilities 9,374,150 DEFERRED INFLOWS OF RESOURCES Other Grants 63,699 NET POSITION	Capital Assets (Net of Accumulated Depreciation)	 48,879,562
Pension investment earnings 1,118,772 LIABILITIES Accounts Payable 744,635 Accrued Liabilities 138,983 Advances 406,161 Interest Payable 11,015 Notes & Bonds Payable - Due within one year 538,046 Notes & Bonds Payable - Due in more than one year 2,221,234 Vested Employee Benefits - Due in more than one year 414,819 Net Pension Liabilities 9,374,150 DEFERRED INFLOWS OF RESOURCES Other Grants 63,699 NET POSITION	Total Assets	 73,224,190
LIABILITIES Accounts Payable 744,635 Accrued Liabilities 138,983 Advances 406,161 Interest Payable 111,015 Notes & Bonds Payable - Due within one year 538,046 Notes & Bonds Payable - Due in more than one year 2,221,234 Vested Employee Benefits - Due in more than one year 414,819 Net Pension Liability - Due in more than one year 4,899,257 Total Liabilities 9,374,150 DEFERRED INFLOWS OF RESOURCES Other Grants 63,699 NET POSITION	DEFERRED OUTFLOWS OF RESOURCES	
Accounts Payable 744,635 Accrued Liabilities 138,983 Advances 406,161 Interest Payable 11,015 Notes & Bonds Payable - Due within one year 538,046 Notes & Bonds Payable - Due in more than one year 2,221,234 Vested Employee Benefits - Due in more than one year 414,819 Net Pension Liability - Due in more than one year 4,899,257 Total Liabilities 9,374,150 DEFERRED INFLOWS OF RESOURCES Other Grants 63,699 NET POSITION	Pension investment earnings	 1,118,772
Accrued Liabilities Advances Advances 406,161 Interest Payable Notes & Bonds Payable - Due within one year Notes & Bonds Payable - Due in more than one year Vested Employee Benefits - Due in more than one year Vested Employee Benefits - Due in more than one year At 14,819 Net Pension Liability - Due in more than one year Total Liabilities DEFERRED INFLOWS OF RESOURCES Other Grants 63,699 NET POSITION	LIABILITIES	
Advances Interest Payable Interest Payable Notes & Bonds Payable - Due within one year Notes & Bonds Payable - Due in more than one year Vested Employee Benefits - Due in more than one year Vested Employee Benefits - Due in more than one year At 14,819 Net Pension Liability - Due in more than one year At 2,221,234 Total Liabilities DEFERRED INFLOWS OF RESOURCES Other Grants 63,699 NET POSITION	Accounts Payable	744,635
Interest Payable 11,015 Notes & Bonds Payable - Due within one year 538,046 Notes & Bonds Payable - Due in more than one year 2,221,234 Vested Employee Benefits - Due in more than one year 414,819 Net Pension Liability - Due in more than one year 4,899,257 Total Liabilities 9,374,150 DEFERRED INFLOWS OF RESOURCES Other Grants 63,699 NET POSITION	Accrued Liabilities	138,983
Notes & Bonds Payable - Due within one year Notes & Bonds Payable - Due in more than one year Vested Employee Benefits - Due in more than one year Vested Employee Benefits - Due in more than one year Net Pension Liability - Due in more than one year Total Liabilities PEFERRED INFLOWS OF RESOURCES Other Grants Other Grants 63,699 NET POSITION	Advances	406,161
Notes & Bonds Payable - Due in more than one year Vested Employee Benefits - Due in more than one year Net Pension Liability - Due in more than one year Total Liabilities DEFERRED INFLOWS OF RESOURCES Other Grants Other Grants Other Grants 12,221,234 414,819 4,899,257 63,699	Interest Payable	11,015
Vested Employee Benefits - Due in more than one year Net Pension Liability - Due in more than one year 414,819 Net Pension Liabilities 4,899,257 Total Liabilities 9,374,150 DEFERRED INFLOWS OF RESOURCES Other Grants 63,699 NET POSITION	Notes & Bonds Payable - Due within one year	538,046
Net Pension Liability - Due in more than one year Total Liabilities 9,374,150 DEFERRED INFLOWS OF RESOURCES Other Grants 63,699 NET POSITION	Notes & Bonds Payable - Due in more than one year	2,221,234
Total Liabilities 9,374,150 DEFERRED INFLOWS OF RESOURCES Other Grants 63,699 NET POSITION	Vested Employee Benefits - Due in more than one year	414,819
DEFERRED INFLOWS OF RESOURCES Other Grants NET POSITION 63,699	Net Pension Liability - Due in more than one year	 4,899,257
Other Grants 63,699 NET POSITION	Total Liabilities	 9,374,150
NET POSITION		
	Other Grants	 63,699
Net Investment in Capital Assets 65,668,615		
	-	
Unrestricted (Deficit) (763,502)	Unrestricted (Deficit)	 (763,502)
Total Net Position \$ 64,905,113	Total Net Position	\$ 64,905,113

Statement of Activities For the Year Ended December 31, 2022

Program Expenses: Primary Road Maintenance		
and Preventive Maintenance	\$	2,021,767
Local Road Maintenance	Ψ	2,021,707
and Preventive Maintenance		2,352,399
State Trunkline		2,365,470
Net Equipment Expense		300,527
Net Administrative Expense		768,275
Depreciation - Unallocated		2,753,826
Interest Expense		76,044
Other		187,514
Total Program Expenses		10,825,822
Program Revenues:		
Charges for Services:		
Licenses and Permits		78,250
Charges for Services		4,932,820
Operating Grants and Contributions:		
State Grants		7,625,715
Contributions from Local Units		73,214
Interest Earnings		2,319
Capital Grants and Contributions:		
Federal Grants		1,770,563
Contributions from Local Units		2,822,803
Total Program Revenues		17,305,684
Net Program Revenues (Expenses)		
General Revenues:		
Gain (Loss) on Disposal		165,780
		·
Total General Revenues		165,780
Change in Net Position		6,645,642
Net Position - Beginning Balance		58,259,471
Net Position - Ending Balance	\$	64,905,113

Balance Sheet December 31, 2022

		Governmental Fund Type	
		General	
A GGERTING	Ор	erating Fund	
ASSETS	ф	1 404 100	
Cash and Equivalents	\$	1,404,189	
Accounts Receivable:			
Michigan Transportation Fund		1,346,406	
State Trunkline Maintenance		291,041	
State Transportation - Other		8,621	
Due on County Road Agreements		241,155	
Sundry Accounts		553,684	
Inventories:			
Road Materials		445,224	
Equipment, Parts and Materials		374,340	
Prepaid Items		131,635	
Total Assets	\$	4,796,295	
LIABILITIES			
Accounts Payable	\$	744,635	
Accrued Liabilities		138,983	
Advances		406,161	
Total Liabilities		1,289,779	
DEFERRED INFLOWS OF RESOURCES			
Other Grants		63,699	
FUND BALANCE			
Nonspendable		951,199	
Unassigned		2,491,618	
Total Fund Balance	\$	3,442,817	

Reconciliation of the Balance Sheet Fund Balance to the Statement of Net Position For the Year Ended December 31, 2022

Total Governmental Fund Balance	\$ 3,442,817
Amounts reported for governmental activities in the statement	
of net position are different because:	
Capital assets used in governmental activities are not financial	
resources and therefore are not reported in the funds.	68,427,895
Net pension liability requirement.	(4,899,257)
Deferred outflows resulting from investment earnings.	1,118,772
Interest accrued but not due until the following year.	(11,015)
Other long-term liabilities are not available to pay in the current	
period and therefore are not reported in the funds.	 (3,174,099)
Net Position of Governmental Activities	\$ 64,905,113

Statement of Revenues, Expenditures, and Changes in Fund Balance For the Year Ended December 31, 2022

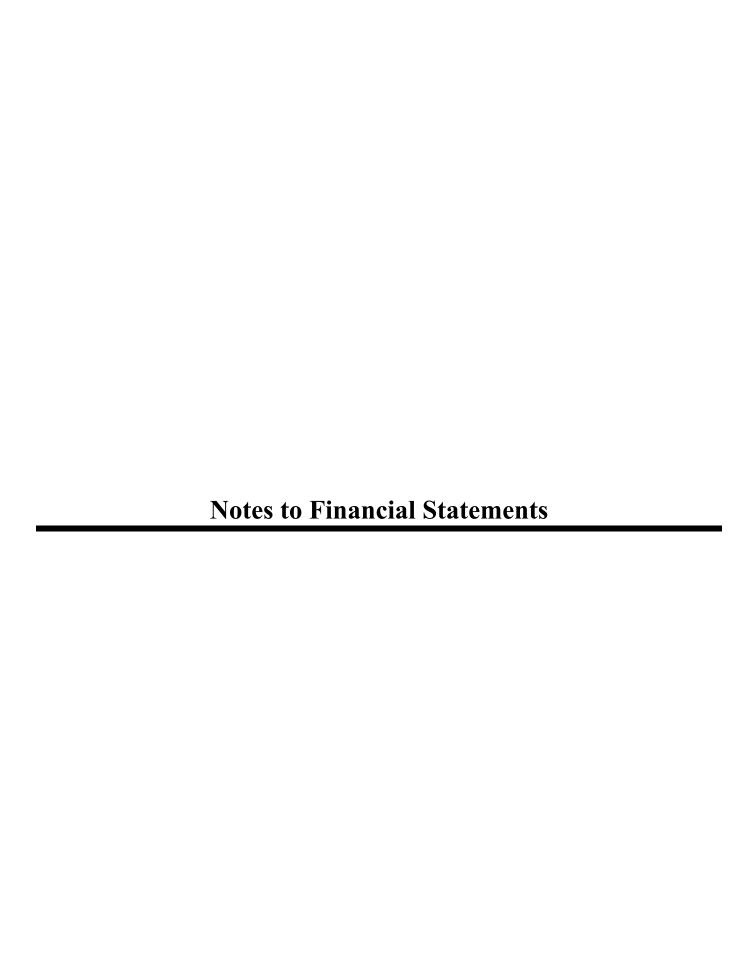
	Governmental Fund Type General	
	Ор	erating Fund
Revenues		
Licenses and Permits	\$	78,250
Federal Sources		1,770,563
State Sources		7,625,715
Contributions from Local Units		2,896,017
Charges for Services		2,524,656
Interest Earnings and Rent		2,319
Other Revenue		2,573,944
Other Financing Sources		619,941
Total Revenues		18,091,405
Expenditures		
Public Works		16,345,254
Capital Outlay		163,532
Debt Service		607,410
Total Expenditures		17,116,196
Excess of Revenues Over (Under) Expenditures		975,209
Fund Balance - Beginning of Year		2,467,608
Fund Balance - End of Year	\$	3,442,817

Reconciliation of the Statement of Revenues, Expenditures and Changes in Fund Balance of Governmental Fund to the Statement of Activities For the Year Ended December 31, 2022

6,645,642

Net Change in Fund Balance - Total Governmental Funds	\$ 975,209
Amounts reported for governmental activities in the statements are	
different because:	
Governmental funds report capital outlays and infrastructure costs as	
expenditures. However, in the statement of activities, the cost of those assets is	
allocated over their estimated useful lives as depreciation expense. This is the	
amount by which capital outlay exceeded depreciation in the current period.	5,684,389
Repayment of notes payable is an expenditure in governmental funds, but	
reduces the long-term liabilities in the statement of net position. Proceeds	
provide current financial resources to governmental funds, but entering into loan	
agreements increases long-term liabilities in the statement of net position.	(88,575)
Some expenses reported in the statement of activities do not require the use of	
current financial resources and therefore are not reported as expenditures in the	
governmental funds.	 74,619

Net Change in Net Position of Governmental Activities



NOTE 1 – SUMMARY OF SIGNIFICANT ACCOUNTING POLICIES

The accounting policies of the Emmet County Road Commission conform to accounting principles generally accepted in the United States of America (GAAP) as applicable to governmental units. The following is a summary of the significant accounting policies used by the Emmet County Road Commission.

A. Reporting Entity

The Emmet County Road Commission, which is established pursuant to the County Road Law (MCL 224.1), is governed by a 3-member Board of County Road Commissioners appointed by the County Board of Commissioners. The Road Commission may not issue debt without the County's approval and property tax levies are subject to County Board of Commissioners' approval.

The criteria established by the Governmental Accounting Standards Board No. 61, "The Financial Reporting Entity," for determining the reporting entity includes oversight responsibility, fiscal dependency and whether the financial statements would be misleading if the component unit data were not included. Based on the above criteria, these financial statements present the Emmet County Road Commission as a discretely presented component unit of Emmet County.

The Road Commission Operating Fund is used to control the expenditures of Michigan Transportation Fund moneys distributed to the County, which are earmarked by law for street and highway purposes. The Board of County Road Commissioners is responsible for the administration of the Road Commission Operating Fund.

B. Government-Wide and Fund Financial Statements

The government-wide financial statements (i.e., the statement of net position and the statement of activities) report information on all of the activities of the Emmet County Road Commission. There is only one governmental activity reported in the government-wide financial statements.

The statement of net position presents the Road Commission's assets, deferred outflows, liabilities and deferred inflows with the difference being reported as either invested in capital assets or unrestricted net position.

The statement of activities demonstrates the degree to which the direct expenses of a given function or segment is offset by program revenues. Direct expenses are those that are clearly identifiable with a specific function or segment. Program revenues include: (1) charges to customers or applicants who purchase, use, or directly benefit from goods, services, or privileges provided by a given function or segment; and (2) grants and contributions that are restricted to meeting the operational or capital requirements of a particular function or segment. Taxes and other items not properly included among program revenues are reported instead as general revenue.

Separate financial statements are provided for the operating fund (governmental fund). The operating fund is an independent fiscal and accounting entity with a self-balancing set of accounts. Fund accounting segregates funds according to their intended purpose and is used to aid management in demonstrating compliance with finance-related legal and contractual provisions. Major individual governmental funds are reported as separate columns in the fund financial statements. The Road Commission has one major fund, the general operating fund.

NOTE 1 – SUMMARY OF SIGNIFICANT ACCOUNTING POLICIES (Continued)

C. Measurement Focus, Basis of Accounting and Financial Statement Presentation

The government-wide financial statements are reported using the economic resources measurement focus and the accrual basis of accounting. Revenue is recorded when earned and expenses are recorded when a liability is incurred, regardless of the timing of related cash flows. Grants and similar items are recognized as revenue as soon as all eligibility requirements imposed by the provider have been met.

Governmental fund financial statements are reported using the current financial resources measurement focus and the modified accrual basis of accounting. Revenue is recognized as soon as it is both measurable and available. Revenue is considered to be available if it is collected within the current period or soon enough thereafter to pay liabilities of the current period. For this purpose, the government considers revenues to be available if they are collected within 60 days of the end of the current fiscal period. Expenditures generally are recorded when a liability is incurred, as under accrual accounting. However, debt service expenditures, as well as expenditures related to compensated absences and claims and judgments, are recorded only when payment is due.

Michigan transportation funds, grants, permits, township contributions and interest associated with the current fiscal period are all considered to be susceptible to accrual and have been recognized as revenue of the current fiscal period. All other revenue items are considered to be available only when cash is received by the government. Under the terms of grant agreements, the Road Commission funds certain programs by a combination of specific cost-reimbursement grants, categorical block grants, and general revenues. Thus, when program expenses are incurred, there is both restricted and unrestricted net position available to finance the program. It is the Road Commission's policy to first apply restricted grant resources to such programs, and then general revenues.

D. Assets, Liabilities, Deferred Outflows/Inflows of Resources and Net Position/Fund Balance

Cash and Equivalents

Cash and equivalents are considered to be cash on hand, demand deposits and short-term investments with a maturity of three months or less when acquired. All deposits are stated at cost.

Inventories

Inventories are priced at cost as determined on the average unit cost method. Inventory items are charged to road construction and maintenance, equipment repairs and operations as used.

Prepaid Items

Certain payments to vendors reflect costs applicable to future fiscal years and are recorded as prepaid item in both the government-wide and fund financial statements.

Capital Assets

Capital assets, which include property, plant, equipment, infrastructure assets (e.g., roads, bridges and similar items), are reported in the operating fund in the government-wide financial statements. Capital assets are defined by the Emmet County Road Commission as assets with an initial individual cost of more than \$3,000 and an estimated useful life in excess of five years. Such assets are recorded at historical cost or estimated historical cost of purchase or constructed. Donated capital assets are recorded at estimated fair market value at the date of donation.

NOTE 1 – SUMMARY OF SIGNIFICANT ACCOUNTING POLICIES (Continued)

Depreciation

Depreciation is computed on the sum-of-the-years'-digits method for road equipment and straight-line method for all other assets. The depreciation rates are designed to amortize the cost of the assets over their estimated useful lives as follows:

Land Improvements	5 to 30 years
Buildings	30 to 50 years
Road Equipment	5 to 8 years
Shop Equipment	10 years
Yard and Storage	4 to 10 years
Engineers' Equipment	4 to 10 years
Office Equipment	4 to 10 years
Depletable Assets	10 to 50 years
Infrastructure – Roads	8 to 30 years
Infrastructure – Bridges	12 to 50 years

Long-Term Obligations

In the government-wide financial statements, long-term debt and other long-term obligations are reported as liabilities in the operating fund statement of net position.

Vested Employee Benefits (Vacation and Sick Leave)

In accordance with contracts negotiated with the various employee groups of the Road Commission, employees have a vested right upon termination to receive compensation for accumulated sick and vacation leave under formulas and conditions specified in the contracts. Employees are compensated 100% of their vested vacation leave upon death, retirement or resignation. Sick leave vests upon death or retirement. 65% of accumulated unused sick leave will be converted to vacation leave and paid in a lump sum up to a maximum of 520 hours.

Deferred Outflows of Resources

In addition to assets, the statement of net position will sometimes report a separate section for deferred outflows of resources. This separate financial statement element, deferred outflows of resources, represents a consumption of net position that applies to a future period(s) and so will not be recognized as an outflow of resources (expense/expenditure) until then. The Road Commission has pension items that qualify for reporting in this category.

Deferred Inflows of Resources

In addition to liabilities, the statement of net position and governmental funds balance sheet will sometimes report a separate section for deferred inflows of resources. This separate financial statement element, deferred inflows of resources, represents an acquisition of net position that applies to a future period(s) and so will not be recognized as an inflow of resources (revenue) until that time. The Road Commission has grants that qualify for reporting in this category.

NOTE 1 – SUMMARY OF SIGNIFICANT ACCOUNTING POLICIES (Continued)

Fund Balance Classification

The governmental fund financial statements present fund balances based on classifications that comprise a hierarchy that is based primarily on the extent to which the Road Commission is bound to honor constraints on the specific purposes for which amounts in the respective governmental funds can be spent. The classifications used in the governmental fund financial statements are as follows:

- <u>Nonspendable</u>: This classification includes amounts that cannot be spent because they are either (a) not in spendable form or (b) are legally or contractually required to be maintained intact. The Road Commission has classified Inventories and Prepaid Items as being Nonspendable as these items are not expected to be converted to cash within the next year.
- Restricted: This classification includes amounts for which constraints have been placed on the use of the resources either (a) externally imposed by creditors (such as through a debt covenant), grantors, contributors, or laws or regulations of other governments, or (b) imposed by law through constitutional provisions or enabling legislation.
- <u>Committed</u>: This classification includes amounts that can be used only for specific purposes pursuant to constraints imposed by formal action of the Road Commission. These amounts cannot be used for any other purpose unless the Road Commission removes or changes the specified use by taking the same type of action that was employed when the funds were initially committed. This classification also includes contractual obligations to the extent that existing resources have been specifically committed for use in satisfying those contractual requirements.
- <u>Assigned</u>: This classification includes amounts that are constrained by the Road Commission's intent to be used for a specific purpose but are neither restricted nor committed. This intent can be expressed by the Road Commission through the budgetary process. This classification also includes the remaining positive fund balance for all governmental funds except for the General Fund.
- <u>Unassigned</u>: This classification includes the residual fund balance for the General Fund. The unassigned classification also includes negative residual fund balance of any other governmental fund that cannot be eliminated by offsetting of Assigned fund balance amounts.

The Road Commission would typically use Restricted fund balances first, followed by Committed resources, and then Assigned resources, as appropriate opportunities arise, but reserves the right to selectively spend Unassigned resources first to defer the use of these other classified funds.

Pensions

For purposes of measuring the net pension liability, deferred outflows of resources and deferred inflows of resources related to pensions, and pension expense, information about the fiduciary net position of the Pension Plan and additions to/deductions from the fiduciary net position have been determined on the same basis as they are reported by MERS. For this purpose, benefit payments (including refunds of employee contributions) are recognized when due and payable in accordance with the benefit terms. Investments are reported at fair value.

NOTE 1 – SUMMARY OF SIGNIFICANT ACCOUNTING POLICIES (Continued)

Use of Estimates

The preparation of financial statements in conformity with U.S. generally accepted accounting principles requires management to make estimates and assumptions that affect the reported amounts of assets, liabilities and inflows and affect the disclosure of contingent assets, outflows, liabilities and inflows at the date of the financial statements. These estimates and assumptions also affect the reported amounts of revenue and expenditures during the reporting period. Actual results could differ from those estimates.

NOTE 2 - STEWARDSHIP, COMPLIANCE, AND ACCOUNTABILITY

Budgetary Procedures

Budgetary procedures are established pursuant to PA 621 of 1978, as amended, (MCL 141.421) which requires the County Board of Road Commissioners to approve a budget for the County Road Fund. The Commission violated provisions of the Act for line items as indicated on page 33.

The Road Commission's Chief Administrative Officer (manager) and Clerk prepare and submit a proposed operating budget to the Board of County Road Commissioners for its review and consideration. The Board conducts a public budget hearing and subsequently adopts an operating budget. The Board has authorized the Clerk to amend the Road Commission budget when necessary, without increasing the overall budget, by transferring up to 25 percent from one-line item to another. The operating fund budget is prepared on the modified accrual basis of accounting, which is the same basis as the financial statements. All budgets lapse at fiscal year end.

NOTE 3 - CASH AND EQUIVALENTS

The cash and equivalents are classified into the following categories:

Petty Cash	\$ 300
Bank Deposits (Checking and Savings Accounts)	 1,403,889
Total Cash and Equivalents	\$ 1,404,189

Cash is designated in the amount of \$299,851 for future building and land improvements. The Board also designated \$613,586 for future equipment purchases.

Michigan Compiled Laws, Section 129.91, authorizes the Road Commission to deposit and invest in the accounts of federally insured banks, credit unions, and savings and loan associations; bonds, securities and other direct obligations of the United States, or any agency or instrumentality of the United States; United States government or federal agency obligation repurchase agreements; banker's acceptance of United States banks; commercial paper rated within the two highest classifications, which mature not more than 270 days after the date purchased; obligations of the State of Michigan or its political subdivisions which are rated as investment grade; and mutual funds composed of investment vehicles which are legal for direct investment by local units of government in Michigan. Financial institutions eligible for deposit of public funds must maintain an office in Michigan.

The Road Commission has adopted the County's investment policy, which is in accordance with the provisions of Public Act 196 of 1997.

NOTE 3 - CASH AND EQUIVALENTS (Continued)

Interest rate risk. The Road Commission does not have a formal investment policy that limits investment maturities as a means of managing its exposure to fair value losses arising from increasing interest rates.

Credit risk. State law limits investments in commercial paper, corporate bonds, and mutual bond funds to the top two ratings issued by nationally recognized statistical rating organizations. The Road Commission has no investment policy that would further limit its investment choices.

Custodial investment credit risk. Investment custodial credit risk is the risk that in the event of the failure of the counterparty, the Road Commission will not be able to recover the value of its investments or securities that are in the possession of an outside party. The Road Commission invests with the County of Emmet and would receive its proportional share of holdings.

Custodial deposit credit risk. Custodial deposit credit risk is the risk that in the event of a bank failure, the Road Commission's deposits may not be returned. State law does not require and the Road Commission does not have a policy for deposit custodial credit risk. As of year end, \$2,227,603 of the Road Commission's bank balance of \$2,482,703 was exposed to credit risk because it was uninsured and uncollateralized.

Fair value measurement. The Road Commission categorizes its fair value measurements within the fair value hierarchy established by generally accepted accounting principles. The hierarchy is based on the valuation inputs used to measure the fair value of the asset. Level 1 inputs are quoted prices in active markets for identical assets; Level 2 inputs are significant other observable inputs; Level 3 inputs are significant unobservable inputs. Investments that are measured at fair value using the net asset value per share (or equivalent) as a practical expedient are not classified in the fair value hierarchy.

In instances where inputs used to measure fair value fall into different levels in the above fair value hierarchy, fair value measurements in their entirety are categorized based on the lowest level input that is significant to the valuation. The Road Commission's assessment of the significance of particular inputs to these fair value measurements required judgment and considers factors specific to each asset or liability.

NOTE 4 - DEFERRED COMPENSATION PLAN

The Emmet County Road Commission offers all its employees a deferred compensation plan created in accordance with the Internal Revenue Code, Section 457. The assets of the plan were held in trust, (custodial account or annuity contract) as described in IRC Section 457 (g) for the exclusive benefit of the participants (employees) and their beneficiaries. The custodian thereof, for the exclusive benefit of the participants holds the custodial account for the beneficiaries of this Section 457 plan, and the assets may not be diverted to any other use. The administrators are agents of the employer (Emmet County Road Commission) for the purposes of providing direction to the custodian of the custodial account from time to time for the investment of the funds held in the account, transfer of assets to or from the account and all other matters. In accordance with the provisions of GASB Statement No. 32, plan balances and activities are not reflected in the Emmet County Road Commission's financial statements.

NOTE 5 - CAPITAL ASSETS

Capital asset activity of the Emmet County Road Commission for the current year was as follows:

	Beginni Balance 12/31/2	es	Additions		justments/		Ending Balances 12/31/22
Capital Assets Not Being Depreciated Construction in Progress	\$ 258	,246	\$ 62,148	\$	237,472	\$	82,922
Land and Improvements	•	,094	02,140	Ψ	237,472	Ψ	37,094
Infrastructure Improvements	18,871		556,939				19,428,317
Subtotal	19,166	<u>,718</u>	619,087		237,472		19,548,333
Capital Assets Being Depreciated							
Land Improvements	264	,252	_		-		264,252
Buildings	6,124	,308	6,068		-		6,130,376
Road Equipment	10,366	,580	1,072,891		152,906		11,286,565
Shop Equipment	258	,415	-		-		258,415
Office Equipment	94	,620	_		-		94,620
Engineers' Equipment	53	,707	-		-		53,707
Yard and Storage	235	,594	_		-		235,594
Depletable Assets	232	,410	-		-		232,410
Infrastructure	55,927	,231	7,893,067		706,070		63,114,228
Subtotal	73,557	,117	8,972,026		858,976		81,670,167
Less Accumulated Depreciation							
Land Improvements	138	,688	21,180		-		159,868
Buildings	2,440	,557	137,895		-		2,578,452
Road Equipment	8,998	,787	738,466		152,906		9,584,347
Shop Equipment	217	,230	6,508		_		223,738
Office Equipment	88	,620	2,000		-		90,620
Engineers' Equipment	53	,707	<u>-</u>		-		53,707
Yard and Storage	210	,065	9,377		-		219,442
Depletable Assets	86	,046	_		-		86,046
Infrastructure	17,746	<u>,629</u>	2,753,826		706,070	_	19,794,385
Subtotal	29,980	,329	3,669,252		858,976	_	32,790,605
Net Capital Assets Being Depreciated	43,576	<u>,788</u>	5,302,774		<u>-</u>		48,879,562
Capital Assets, Net	\$ 62,743	<u>,506</u>	\$ 5,921,861	<u>\$</u>	237,472	\$	68,427,895

Depreciation expense was charged to programs of the Emmet County Road Commission as follows:

Equipment Expense	\$ 737,895
Allocated	168,195
Administrative	9,336
Unallocated - Infrastructure	 2,753,826
Total Depreciation Expense	\$ 3,669,252

NOTE 6 - EMPLOYEE RETIREMENT AND BENEFITS

Description of Plan and Plan Assets

The Road Commission is in an agent multiple-employer defined benefit pension plan with the Municipal Employees' Retirement System (MERS). The system provides the following provisions: normal retirement, deferred retirement and service retirement to plan members and their beneficiaries. The service requirement is computed using credited service at the time of termination of membership multiplied by the sum of 2.25% or 2.50% times the final compensation (FAC). The most recent period of which actuarial data was available was for year ended December 31, 2021.

General Information about the Pension Plan

Plan Description. The employer's defined benefit pension plan provides certain retirement, disability and death benefits to plan members and beneficiaries. The employer participates in the Municipal Employees Retirement System (MERS) of Michigan. MERS is an agent multiple-employer, statewide public employee pension plan established by the Michigan Legislature under Public Act 135 of 1945 and administered by a nine-member Retirement Board. MERS issues a publicly available financial report that includes financial statements and required supplementary information. This report may be obtained accessing the MERS website at www.mersofmich.com.

	2021 17 1 4
	2021 Valuation
Benefit Multiplier:	2.25% Multiplier (80% max)
Normal Retirement Age:	60
Vesting:	10 Years
Early Retirement (Unreduced):	55/25
Early Retirement (Reduced):	50/25
	55/15
Final Average Compensation:	5 years
Employee Contributions:	2.0%
Act 88:	Yes (Adopted 05/20/1966)
COLA for Future Retirees:	2.50% (non compound)
DC Plan for New Hires	5/15/1998

NonUnion: Closed Division	
	2021 Valuation
Benefit Multiplier:	2.50% Multiplier (80% max)
Normal Retirement Age:	60
Vesting:	10 Years
Early Retirement (Unreduced):	55/25
Early Retirement (Reduced):	50/25
	55/15
Final Average Compensation:	3 years
Employee Contributions	2%
Act 88:	Yes (Adopted 05/20/1966)
COLA for Future Retirees:	2.50% (non compound)
DC Plan for New Hires:	5/15/1998

NOTE 6 - EMPLOYEE RETIREMENT AND BENEFITS (Continued)

Fin Dir/Brd Clrk hrd 7/31/17: Open Division			
	2021 Valuation		
Benefit Multiplier:	2.50% Multiplier (80% max)		
Normal Retirement Age:	60		
Vesting:	10 Years		
Early Retirement (Unreduced):	55/30		
Early Retirement (Reduced):	50/25		
	55/15		
Final Average Compensation:	3 years		
COLA for Future Retirees:	2.50% (Non-Compound)		
Employee Contributions	2%		
Act 88:	Yes (Adopted 05/20/1966)		

Employees Covered by Benefit Terms

At December 31, 2021, the following employees were covered by the benefit terms:

Inactive employees or beneficiaries currently receiving benefits	41
Inactive employees entitled to but not yet receiving benefits	1
Active employees	7
	49

Funding Policy

The obligation to contribute to and maintain the system for these employees was established by negotiation with the Road Commission's competitive bargaining unit and personnel policy, which require employees to contribute to the plan at 2% of wages. The Road Commission is required to contribute at an actuarially determined rate monthly amount of \$97,386.

The monthly contribution rate at January 1, 2022 is as follows:

General	\$32,839
Non Union	\$62,743
Board Clerk	\$1,804

Net Pension Liability

The Road Commission's net pension liability was measured as of December 31, 2022, and the total pension liability used to calculate the net pension liability was determined by an actuarial valuation as of December 31, 2021.

Actuarial Assumptions. The total pension liability in the December 31, 2021 actuarial valuation was determined using the following actuarial assumptions, applied to all periods included in the measurement:

Inflation	2.50%
Salary increases	3.00%
Investment rate of return	7.00% net of interest and administrative
	expense including inflation

Mortality rates used were based on the Pub-2010 General Employees and Healthy Retirees, head count weighted, MP-2019 scale.

The actuarial assumptions used in valuation were based on the results of the most recent actuarial experience study of January 1, 2014, through December 31, 2018.

NOTE 6 - EMPLOYEE RETIREMENT AND BENEFITS (Continued)

The long-term expected rate of return on pension plan investments was determined using a model method in which the best-estimate ranges of expected future real rates of return (expected returns, net of investment and administrative expenses and inflation) are developed for each major asset class. These ranges are combined to produce the long-term expected rate of return by weighting the expected future real rates of return by the target asset allocation percentage and by adding expected inflation. The target allocation and best estimates of arithmetic real rates of return for each major asset class are summarized in the following table:

		Long-Term Expected
Asset Class	Target Allocation	Real Rate of Return
Global Equity	60.00%	2.70%
Global Fixed Income	20.00%	.4%
Private Investments	20.00%	1.40%

Discount Rate. The discount rate used to measure the total pension liability was 7.25%. The projection of cash flows used to determine the discount rate assumes that employer and employee contributions will be made at the rates agreed upon for employees and the actuarially determined rates for employers. Based on these assumptions, the pension plan's fiduciary net position was projected to be available to pay all projected future benefit payments of current active and inactive employees. Therefore, the long-term expected rate of return on pension plan investments was applied to all periods of projected benefit payments to determine the total pension liability.

Changes in the Net Pension Liability:

	Increases (Decreases)			
	Total Pension Liability	Plan Fiduciary Net Position	Net Pension Liability	
Balances at December 31, 2021	\$ 16,519,534	\$ 13,716,436	\$ 2,803,098	
Service cost	72,788	-	72,788	
Interest on total pension liability	1,158,020	-	1,158,020	
Changes in benefits	-	-	-	
Difference between expected and actual experience	125,614	-	125,614	
Changes in assumptions	538,937	-	538,937	
Employer contributions	-	1,289,632	(1,289,632)	
Employee contributions	-	10,485	(10,485)	
Net investment income	-	(1,428,677)	1,428,677	
Benefit payments, including employee refunds	(1,166,483)	(1,166,483)	-	
Administrative expense	-	(25,579)	25,579	
Other	46,659	(2)	46,661	
Net changes	775,535	(1,320,624)	2,096,159	
Balances as of December 31, 2022	\$ 17,295,069	\$ 12,395,812	\$ 4,899,257	

Sensitivity of the net pension liability to changes in the discount rate. The following presents the net pension liability of the Road Commission, calculated using the discount rate of 7.25%, as well as what the Road Commission's net pension liability would be if it were calculated using a discount rate that is 1-percentage-point lower (6.25%) or 1-percentage-point higher (8.25%) than the current rate:

NOTE 6 - EMPLOYEE RETIREMENT AND BENEFITS (Continued)

	1% Decrease	Current Discount Rate	1% Increase	
	(6.25%)	(7.25%)	(8.25%)	
Change in net pension liability	\$6,613,495	\$4,899,257	\$3,432,832	

Pension plan fiduciary net position. Detailed information about the pension plan's fiduciary net position is available in the separately issued MERS financial report.

Pension Expense and Deferred Outflows of Resources and Deferred Inflows of Resources Related to Pensions

For the year ended December 31, 2022, the Road Commission recognized pension expense of \$1,294,810. At December 31, 2022, the Road Commission reported deferred outflows of resources and deferred inflows of resources related to pensions from the following sources:

	O	Deferred Outflows of Resources		
Net difference between projected and actual earnings on pension plan investments	\$	1,118,772		
Total	\$	1,118,772		

Amounts reported as deferred outflows of resources and deferred inflows of resources related to pensions will be recorded in pension expense as follows:

Year Ended December 31,	
2023	\$ 102,280
2023	207,215
2025	323,870
2026	485,407

Defined Contribution Pension Plan

The Emmet County Road Commission provides pension benefits to all of its full-time employees hired after May 1998 through a defined contribution plan. In a defined contribution plan, benefits depend solely on amounts contributed to the plan plus investment earnings. Employees are eligible to participate from the date of employment. As established by agreement, the County Road Commission contributes 10% percent of employees' gross earnings and employee contributions for each employee (plus interest allocated to the employee's account) are fully vested. Eligible employees are required to contribute 2% of their earnings.

The Emmet County Road Commission's total payroll during the current year was \$2,758,642. The current year contribution was calculated based on covered payroll of \$2,132,671, resulting in an employer contribution of \$212,951 and employee contributions of \$42,666.

NOTE 7 - FEDERAL GRANTS

The Michigan Department of Transportation (MDOT) requires that all Road Commissions report all federal and state grants pertaining to their county. During the year ended December 31, 2022, the federal aid received and expended by the Road Commission was \$1,770,563 for MDOT contracted projects. Contracted projects are defined as projects performed by private contractors paid for and administrated by MDOT (they are included in MDOT's single audit). Local force account projects are projects where the Road Commission performs the work and would be subject to single audit requirements if they expended \$750,000 or more.

NOTE 8 - STATE EQUIPMENT PURCHASE ADVANCE

State equipment purchase advance is determined by a formula applied to the book value of equipment of the previous fiscal year. This amount is adjusted each fiscal year in accordance with the formula and would be refunded to the State Department of Transportation upon termination of the State Highway Maintenance Contract.

NOTE 9 - LONG-TERM DEBT

The following is a summary of pertinent information concerning the County Road Commission's long-term debt.

	Beginning Balances 12/31/21	Additions	Reductions	Ending Balances 12/31/22	Due Within One Year
Note payable to bank, including interest rate of 2.00%, payable in monthly installments of \$28,249, secured by equipment, maturing in 2024.	\$ 150,705	\$ 619,941	\$ 326,366	\$ 444,280	\$ 333,046
\$3,300,000 Capital Improvement Bonds Payable (Series 2016) to Emmet County, including sliding scale interest rate of 1.1% to 3.05%,					
maturing in 2032.	2,520,000		205,000	2,315,000	205,000
Subtotal	2,670,705	619,941	531,366	2,759,280	538,046
Vested Employee Benefits (1)	494,617		79,798	414,819	
Total Long-Term Debt	\$ 3,165,322	<u>\$ 619,941</u>	<u>\$ 611,164</u>	\$ 3,174,099	<u>\$ 538,046</u>

(1) net decrease

During November 2016, the County of Emmet, Michigan issued \$3,300,000 in capital improvement bonds, limited tax general obligation Series 2016. Serial principal payments are remitted annually, and interest is due semi-annually each May and November.

NOTE 9 - LONG-TERM DEBT (Continued)

Annual debt service requirements are as follows:

Year Ending		Bonds Payable			Notes Payable				
December 31		Principal		Interest		<u>Principal</u>		Interest	
2023	\$	205,000	\$	59,943	\$	333,046	\$	5,936	
2024		210,000		55,375		111,234		474	
2025		215,000		50,326				-	
2026		220,000		44,887		-		-	
2027		230,000		39,035		-		-	
2028-2032		1,235,000		93,714					
Total	\$	2,315,000	\$	343,280	\$	444,280	\$	6,410	

NOTE 10 - OTHER POST EMPLOYMENT BENEFITS

In addition to the pension benefits described in Note 6, the County Road Commission offers COBRA health care benefits to all retired employees and/or their spouse. The benefit includes the provision that a retiree pays 100% of the cost of the premium. The Road Commission remitted no funds for post employment benefits during 2022.

NOTE 11 - COMMITMENTS AND CONTINGENCIES

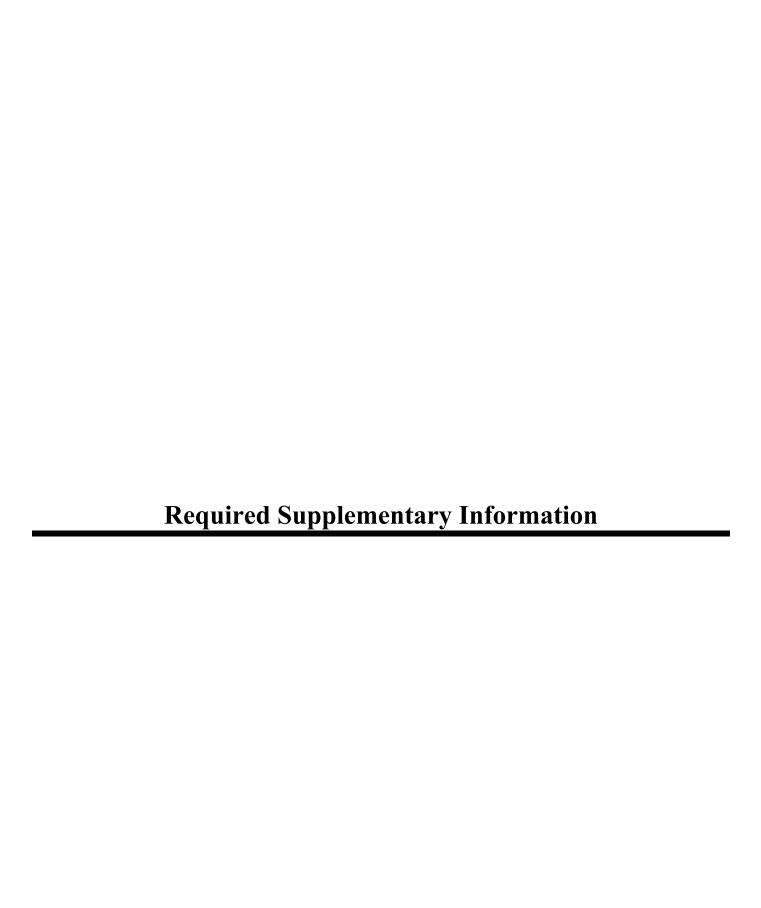
Grants - The Road Commission has received significant financial assistance from state and federal agencies in the form of various grants and maintenance agreements. The disbursement of funds received under these programs generally requires compliance with terms and conditions specified in the agreement and are subject to audit by the grantor agency. Any disallowed claims resulting from such audits could become a liability of the applicable fund of the Road Commission. In the opinion of management, any such disallowed claims would not have a material effect on any of the financial statements included herein or on the overall financial position of the Road Commission at December 31, 2022.

Risk Management - The Road Commission is exposed to various risks of loss related to torts; theft of, damage to, and destruction of assets; errors and omissions; injuries to employees; and natural disasters. The Road Commission was unable to obtain general liability insurance at a cost it considered to be economically justifiable. The Road Commission joined together with other Road Commissions and created a public entity risk pool currently operating as a common risk management and insurance program. The Road Commission pays an annual premium to the pool for its general insurance coverage. The agreement provides that the pool will be self-sustaining through member premiums and will reinsure through commercial companies for claims in excess of \$1,000 for each insured event. The pooling agreement allows for the pool to make additional assessments to make the pool self-sustaining. The Road Commission is unable to provide an estimate of the amounts of additional assessments.

The Road Commission from time to time is named as a defendant in accident claims and lawsuits requesting damages of various amounts, the majority of which do not state a specific maximum. Insurance coverage related to these claims and lawsuits, if any, is categorized under the general liability insurance program. The Commission currently has no pending litigation.

NOTE 12 - LEASES

The Road Commission executed a noncancelable operating lease for equipment related to road maintenance operations. Lease terms require a single lease payment of \$127,700 which was remitted on August 11, 2017. Lease expense is amortized monthly through August 2022. Net rental expense was \$14,898.



Required Supplementary Information Employee Retirement and Benefit System Schedule of Funding Progress For the Year Ended December 31, 2022

	2015	2016	2017	2018	2019	2020	2021	2022
Total pension liability								
Service cost	\$ 86,656	\$ 77,029	\$ 70,691	\$ 85,429	\$ 77,939	\$ 77,889	\$ 81,825	\$ 72,788
Interest	1,070,460	1,090,310	1,128,844	1,102,474	1,107,691	1,090,586	1,153,664	1,158,020
Difference in actual and expected experience	-	(29,666)	(561,974)	(146,445)	374,053	213,314	213,288	125,614
Changes in assumptions	-	698,065	-	-	-	479,986	477,244	538,937
Other adjustments	14,183	(9,644)	(33,736)	20,602	(22,666)	40,640	4,396	46,659
Benefit payments, including								
refund of member contributions	(907,964)	(943,781)	(912,722)	(968,919)	(1,017,290)	(1,049,329)	(1,099,510)	(1,166,483)
Net change in total pension liability	263,335	882,313	(308,897)	93,141	519,727	853,086	830,907	775,535
Total pension liability - beginning	13,385,922	13,649,257	14,531,570	14,222,673	14,315,814	14,835,541	15,688,627	16,519,534
Total pension liability - ending	\$ 13,649,257	\$ 14,531,570	\$ 14,222,673	\$ 14,315,814	\$ 14,835,541	\$ 15,688,627	\$ 16,519,534	\$ 17,295,069
Plan fiduciary net position								
Contributions - employer	\$ 925,752	\$ 568,932	\$ 645,673	\$ 818,883	\$ 954,575	\$ 1,010,087	\$ 1,302,856	\$ 1,289,632
Contributions - employee	14,460	12,619	12,329	12,939	12,280	11,869	11,829	10,485
Net investment income (loss)	(130,421)	941,856	1,175,824	(385,174)	1,268,413	1,355,363	1,684,816	(1,428,677)
Benefit payments, including								
refunds of member contributions	(907,964)	(943,781)	(912,722)	(968,919)	(1,017,290)	(1,049,329)	(1,099,510)	(1,166,483)
Other adjustments	-	-	-	-	-	-	-	(2)
Administrative expense	(18,790)	(18,600)	(18,627)	(19,056)	(21,860)	(21,219)	(19,332)	(25,579)
Net change in plan fiduciary net position	(116,963)	561,026	902,477	(541,327)	1,196,118	1,306,771	1,880,659	(1,320,624)
Plan fiduciary net position - beginning	8,527,675	8,410,712	8,971,738	9,874,215	9,332,888	10,529,006	11,835,777	13,716,436
Plan fiduciary net position - ending	\$ 8,410,712	\$ 8,971,738	\$ 9,874,215	\$ 9,332,888	\$ 10,529,006	\$ 11,835,777	\$ 13,716,436	\$ 12,395,812
Net pension liability - ending	\$ 5,238,545	\$ 5,559,832	\$ 4,348,458	\$ 4,982,926	\$ 4,306,535	\$ 3,852,850	\$ 2,803,098	\$ 4,899,257
Plan fiduciary net position as a percentage of the total pension liability	62%	62%	69%	65%	71%	75%	83%	72%
Covered - employee payroll	\$ 733,633	\$ 655,521	\$ 597,089	\$ 650,370	\$ 554,731	\$ 556,837	\$ 593,450	\$ 547,023
Net pension liability as a percentage of covered-employee payroll	714%	848%	728%	766%	776%	692%	472%	896%

Required Supplementary Information Employee Retirement and Benefit System Schedule of Funding Progress For the Year Ended December 31, 2022

	 2015	 2016	 2017	 2018	2019		2020	 2021	 2022
Actuarially determined contribution	\$ 925,752	\$ 568,932	\$ 645,673	\$ 643,656	\$ 713,616	\$	868,788	\$ 1,062,856	\$ 1,006,860
Contributions in relation to the actuarially determined contribution	 (925,752)	 (568,932)	(645,673)	 (818,883)	 (954,575)	(1,010,087)	(1,302,856)	 (1,289,632)
Contribution deficiency (excess)	\$ _	\$ _	\$ _	\$ (175,227)	\$ (240,959)	\$	(141,299)	\$ (240,000)	\$ (282,772)
Covered - employee payroll	\$ 721,914	\$ 733,633	\$ 655,521	\$ 597,089	\$ 650,370	\$	554,731	\$ 556,837	\$ 547,023
Contributions as a percentage of covered-employee payroll	128%	78%	98%	137%	147%		182%	234%	236%

Notes to Schedule:

Actuarially determined contribution rates are calculated as of December 31st, two years prior to the end of the fiscal year in which contributions are reported.

Methods and assumptions used to determine contribution rates:

Actuarial cost method Entry age

Amortization method Level percentage of payroll, closed

Remaining amortization period 18 years

Asset valuation method 10-years smoothed market

Inflation 2.50% Discount rate 7.60%

Salary increases 3.00%, average, including inflation

Investment rate of return 7.35%

Retirement age In the 2020 actuarial valuation, expected retirement ages of general employees were adjusted to more closely reflect actural experience.


Mortality Assumptions were based on the Pub-2010 General Employees and Healthy Retirees, head count weighted, MP-2019 scale.

Required Supplementary Information Budgetary Comparison Schedule Statement of Revenues - Budget and Actual For the Year Ended December 31, 2022

	Original Budget		Final Amended Budget	Actual	Variance Favorable (Unfavorable)		
Licenses and Permits	\$	70,000	\$ 82,000	\$ 78,250	\$	(3,750)	
Federal Sources							
Surface Transportation Program		-	1,799,690	-		(1,799,690)	
Other		-	-	1,770,563		1,770,563	
State Sources							
Michigan Transportation Fund							
Engineering		10,000	10,000	10,000		-	
Allocation		6,705,461	6,825,461	6,950,217		124,756	
Snow Removal		238,000	238,000	256,759		18,759	
Urban Road		279,394	284,394	280,982		(3,412)	
Rural Primary		184,000	127,757	127,757		-	
Contributions from Local Units							
Townships		389,000	2,796,171	2,822,803		26,632	
Other		960,204	1,083,090	73,214		(1,009,876)	
Charges for Services							
Trunkline Maintenance		1,408,261	1,797,245	2,016,221		218,976	
Trunkline Nonmaintenance		249,333	486,058	492,800		6,742	
Salvage Sales		5,000	7,680	7,680		-	
Other		-	-	7,955		7,955	
Interest Earnings and Rent		250	2,200	2,319		119	
Other Revenue							
Gain (Loss) on Equipment Disposal		-	165,780	165,780		-	
Other		578,766	1,301,796	2,408,164		1,106,368	
Other Financing Sources							
Installment Purchases/Leases			619,941	619,941			
Total Revenues	\$ 1	1,077,669	\$ 17,627,263	\$ 18,091,405	\$	464,142	

Required Supplementary Information Budgetary Comparison Schedule Statement of Expenditures - Budget and Actual For the Year Ended December 31, 2022

	Original Budget		 Final Amended Budget	Actual	Variance Favorable (Unfavorable)		
Primary Road							
Preservation / Structural Improvements	\$	3,008,033	\$ 5,245,896	\$ 5,114,245	\$	131,651	
Maintenance		1,987,521	2,014,573	2,003,421		11,152	
Local Road							
Preservation / Structural Improvements		771,393	3,296,252	3,256,478		39,774	
Maintenance		2,261,762	2,250,833	2,274,705		(23,872)	
Trunkline Maintenance		1,358,261	1,653,694	1,872,670		(218,976)	
Trunkline Nonmaintenance		249,333	486,058	492,800		(6,742)	
Administrative Expense - Net		753,273	857,385	768,275		89,110	
Equipment Expense - Net		623,532	472,219	300,527		171,692	
Capital Outlay - Net		51,042	185,806	163,532		22,274	
Debt Service							
Principal		531,366	531,366	531,366		-	
Interest		76,044	76,044	76,044		-	
Other			208,287	 262,133		(53,846)	
Total Expenditures		11,671,560	17,278,413	\$ 17,116,196	\$	162,217	
Fund Balance - January 1, 2022		2,467,608	 2,467,608				
Total Budget	\$	14,139,168	\$ 19,746,021				



Supplementary Information Analysis of Changes in Fund Balance For the Year Ended December 31, 2022

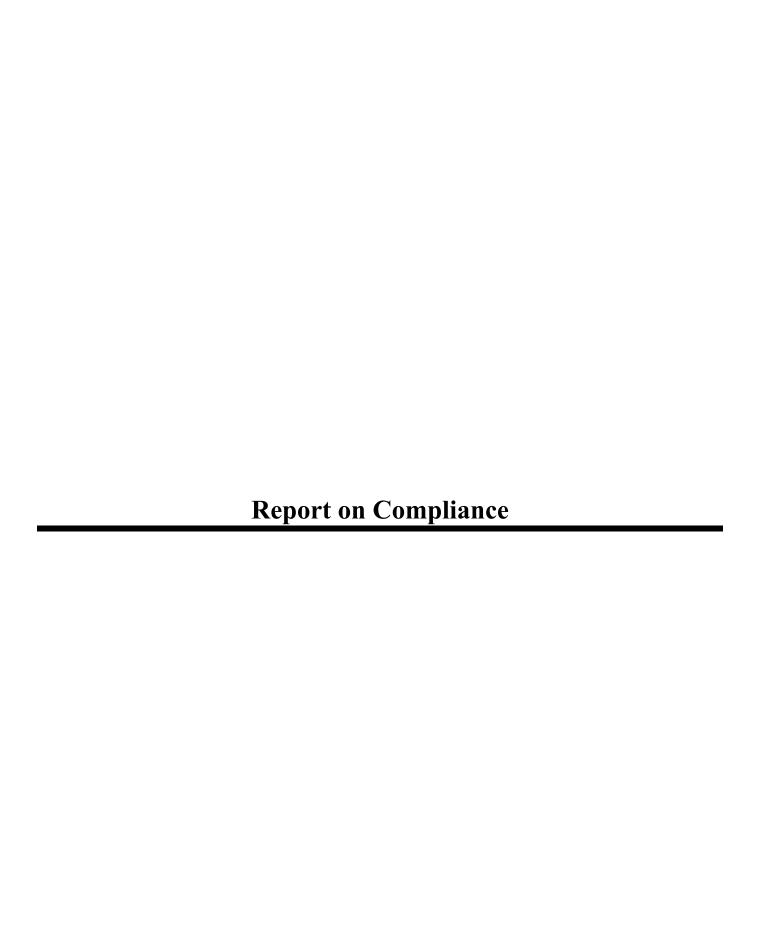
	Primary Road Fund		Local Road Fund	County Road Commission		Total
Total Revenues	\$	8,978,491	\$ 5,469,388	\$	3,643,526	\$ 18,091,405
Total Expenditures		7,612,692	 5,980,832		3,522,672	 17,116,196
Excess of Revenues Over (Under) Expenditures		1,365,799	(511,444)		120,854	975,209
Optional Transfers		(511,444)	511,444		-	-
Fund Balance - January 1, 2022		2,188,565			279,043	2,467,608
Fund Balance - December 31, 2022	\$	3,042,920	\$ 	\$	399,897	\$ 3,442,817

Supplementary Information Analysis of Revenues For the Year Ended December 31, 2022

	Primary Road Fund	Local Road Fund	County Road Commission	Total
Licenses and Permits	\$ 15,250	\$ 26,375	\$ 36,625	\$ 78,250
Federal Sources				
Surface Transportation Program	-	-	-	-
Other	1,063,828	491,665	215,070	1,770,563
State Sources				
Michigan Transportation Fund				
Engineering	6,608	3,392	-	10,000
Allocation	4,592,755	2,357,462	-	6,950,217
Snow Removal	169,461	87,298	-	256,759
Urban Road	206,903	74,079	-	280,982
Forest Primary	127,757	-	-	127,757
Contributions from Local Units				
Townships	746,295	2,076,508	-	2,822,803
Other	-	73,214	-	73,214
Charges for Services				
Trunkline Maintenance	-	-	2,016,221	2,016,221
Trunkline Nonmaintenance	-	-	492,800	492,800
Salvage Sales	-	-	7,680	7,680
Other	-	-	7,955	7,955
Interest and Rents				
Interest Earnings	2,064	-	255	2,319
Other Revenue				
Gain (Loss) on Equipment	2,255	-	163,525	165,780
Other	2,045,315	279,395	83,454	2,408,164
Other Financing Sources				
Installment Proceeds			619,941	619,941
Total Revenues	\$ 8,978,491	\$ 5,469,388	\$ 3,643,526	\$ 18,091,405

Supplementary Information Analysis of Expenditures For the Year Ended December 31, 2022

	Primary Road Fund	Local Road Fund	County Road Commission	Total
Primary Road				
Preservation / Structural Improvements	\$ 5,114,245	\$ -	\$ -	\$ 5,114,245
Maintenance	2,003,421	-	-	2,003,421
Local Road				
Preservation / Structural Improvements	-	3,256,478	-	3,256,478
Maintenance	-	2,274,705	-	2,274,705
Trunkline Maintenance	-	-	1,872,670	1,872,670
Trunkline Nonmaintenance	-	-	492,800	492,800
Administrative Expense - Net	432,318	335,957	-	768,275
Equipment Expense - Net	105,027	113,692	81,808	300,527
Capital Outlay - Net	(42,319)	-	205,851	163,532
Debt Service				
Debt Principal Payments	-	-	531,366	531,366
Interest Expense	-	-	76,044	76,044
Other			262,133	262,133
Total Expenditures	\$ 7,612,692	\$ 5,980,832	\$ 3,522,672	\$ 17,116,196





ANDERSON, TACKMAN & COMPANY, PLC CERTIFIED PUBLIC ACCOUNTANTS

KINROSS OFFICE

KENNETH A. TALSMA, CPA, PRINCIPAL AMBER N. MACK, CPA, PRINCIPAL

LESLIE A. BOHN, CPA TORI N. KRUISE, CPA MEMBER AICPA DIVISION FOR CPA FIRMS

MEMBER MACPA

OFFICES IN MICHIGAN

INDEPENDENT AUDITOR'S REPORT ON INTERNAL CONTROL OVER FINANCIAL REPORTING AND ON COMPLIANCE AND OTHER MATTERS BASED ON AN AUDIT OF FINANCIAL STATEMENTS PERFORMED IN ACCORDANCE WITH GOVERNMENT AUDITING STANDARDS

Board of County Road Commissioners Emmet County Road Commission 2265 E. Hathaway Road Harbor Springs, Michigan 49740

We have audited, in accordance with the auditing standards generally accepted in the United States of America and the standards applicable to financial audits contained in *Government Auditing Standards* issued by the Comptroller General of the United States, the financial statements of the governmental activities, major fund and aggregate remaining fund information of the Emmet County Road Commission (a component unit of Emmet County, Michigan), as of and for the year ended December 31, 2022, and the related notes to the financial statements, which collectively comprise the Emmet County Road Commission's basic financial statements and have issued our report thereon dated April 24, 2023.

Report on Internal Control over Financial Reporting

In planning and performing our audit of the financial statements, we considered the Emmet County Road Commission's internal control over financial reporting (internal control) as a basis for designing audit procedures that are appropriate in the circumstances for the purpose of expressing our opinions on the financial statements, but not for the purpose of expressing an opinion on the effectiveness of the Emmet County Road Commission's internal control. Accordingly, we do not express an opinion on the effectiveness of the Emmet County Road Commission's internal control.

A deficiency in internal control exists when the design or operation of a control does not allow management or employees, in the normal course of performing their assigned functions, to prevent, or detect and correct, misstatements on a timely basis. A material weakness is a deficiency, or a combination of deficiencies, in internal control such that there is a reasonable possibility that a material misstatement of the entity's financial statements will not be prevented, or detected and corrected, on a timely basis. A significant deficiency is a deficiency, or a combination of deficiencies, in internal control that is less severe than a material weakness, yet important enough to merit attention by those charged with governance.

Board of County Road Commissioners Emmet County Road Commission

Our consideration of internal control was for the limited purpose described in the first paragraph of this section and was not designed to identify all deficiencies in internal control that might be material weaknesses or significant deficiencies and therefore, material weaknesses or significant deficiencies may exist that were not identified. Given these limitations, during our audit we did not identify any deficiencies in internal control that we consider to be material weaknesses. We identified a certain deficiency in internal control, described in the accompanying schedule of findings and responses as item 2022-001 that we consider to be significant deficiencies.

Report on Compliance and Other Matters

As part of obtaining reasonable assurance about whether the Emmet County Road Commission's financial statements are free from material misstatement, we performed tests of its compliance with certain provisions of laws, regulations, contracts and grant agreements, noncompliance with which could have a direct and material effect on the financial statements. However, providing an opinion on compliance with those provisions was not an objective of our audit, and accordingly, we do not express such an opinion. The results of our tests disclosed one instance of noncompliance or other matters that is required to be reported under *Government Auditing Standards* and which is described in the accompanying schedule of findings and responses as item 2022-001.

Emmet County Road Commission's Response to Findings

Government Auditing Standards requires the auditor to perform limited procedures on the Emmet County Road Commission's responses to the findings identified in our audit and described in the accompanying schedule of findings and responses. The Emmet County Road Commission's response was not subjected to the other auditing procedures applied in the audit of the financial statements and, accordingly, we express no opinion on the response.

Purpose of this Report

The purpose of this report is solely to describe the scope of our testing of internal control and compliance and the result of that testing, and not to provide an opinion on the effectiveness of the entity's internal control or on compliance. This report is an integral part of an audit performed in accordance with *Government Auditing Standards* in considering the entity's internal control and compliance. Accordingly, this communication is not suitable for any other purpose.

Anderson, Tackman & Company, PLC Certified Public Accountants Kincheloe, Michigan

anderson Jackman, Co. P.D.

April 24, 2023

Schedule of Findings and Responses For the Year Ended December 31, 2022

Significant Deficiencies – Noncompliance with State Statutes

Expenditures in Excess of Appropriations—Budgetary Funds

Finding 2022-001

<u>Criteria</u>: The expenditures of funds in excess of appropriations are contrary to the provisions of Section 16 of Public Act 2 of 1968, as amended.

<u>Condition</u>: Our examination of procedures used by the Road Commission to adopt and maintain operating budgets for the Road Commission's budgetary fund revealed the following instances of noncompliance with the provisions of Public Act 2 of 1968, as amended, the Uniform Budget and Accounting Act.

The Road Commission's 2022 General Appropriations Act (budget) provided for expenditures of the General Fund to be controlled to the activity level. As detailed, actual 2022 expenditures exceeded the board's approved budget allocations for some general fund activities.

During the fiscal year ended December 31, 2022, expenditures were incurred in excess of amounts appropriated in the amended budgets for the General Fund as listed on page 33 of the financial statements.

Effect: Condition's may violate State Law.

Cause: Unknown.

<u>Recommendation</u>: We recommend that the Road Commission's chief administrative officer and personnel responsible for administering the activities of the various funds of the Road Commission, develop budgetary control procedures for the General Fund which will assure that expenditures do not exceed amounts authorized in the General Appropriations Act, or amendments thereof.

Planned Corrective Action: Amounts will be maintained in the future.

 Contact Person(s) Responsible for Correction: Robert B. Shank, Engineer-Manager



ANDERSON, TACKMAN & COMPANY, PLC CERTIFIED PUBLIC ACCOUNTANTS

KINROSS OFFICE

KENNETH A. TALSMA, CPA, PRINCIPAL AMBER N. MACK, CPA, PRINCIPAL

LESLIE A. BOHN, CPA TORI N. KRUISE, CPA MEMBER AICPA DIVISION FOR CPA FIRMS

MEMBER MACPA

OFFICES IN MICHIGAN

COMMUNICATION WITH THOSE CHARGED WITH GOVERNANCE

Board of County Road Commissioners Emmet County Road Commission 2265 E. Hathaway Road Harbor Springs, Michigan 49740

We have audited the financial statements of the governmental activities and major fund of the Emmet County Road Commission (a component unit of the County of Emmet, Michigan) for the year ended December 31, 2022, and have issued our reports thereon dated April 24, 2023. Professional standards require that we provide you with information about our responsibilities under generally accepted auditing standards and, if applicable, *Government Auditing Standards*, as well as certain information related to the planned scope and timing of our audit. Professional standards also require that we communicate to you the following information related to our audit.

Our Responsibility under U.S. Generally Accepted Auditing Standards and Government Auditing Standards

As stated in our engagement letter dated February 24, 2023, our responsibility, as described by professional standards, is to express opinions about whether the financial statements prepared by management with your oversight are fairly presented, in all material respects, in conformity with U.S. generally accepted accounting principles. Our audit of the financial statements does not relieve you or management of your responsibilities.

As part of our audit, we considered the internal control of the Emmet County Road Commission. Such considerations were solely for the purpose of determining our audit procedures and not to provide any assurance concerning such internal control.

As part of obtaining reasonable assurance about whether the financial statements are free of material misstatement, we will also perform tests of the Emmet County Road Commission's compliance with certain provisions of laws, regulations, contracts, and grants. However, providing an opinion on compliance with those provisions is not an objective of our audit.

Generally accepted accounting principles provide for certain required supplementary information (RSI) to supplement the basic financial statements. Our responsibility with respect to the management's discussion and analysis, schedule of funding progress, and budgetary comparison schedules, which supplements the basic financial statements, is to apply certain limited procedures in accordance with generally accepted auditing standards. However, the RSI will not be audited and, because the limited procedures do not provide us with sufficient evidence to express an opinion or provide any assurance on the RSI.

We have been engaged to report on the individual schedules which accompany the financial statements but are not RSI. Our responsibility for this other information, as described by professional standards, is to evaluate the presentation of the other information in relation to the financial statements as a whole and to report on whether the other information is fairly stated, in all material respects, in relation to the financial statements as a whole.

Planned Scope and Timing of the Audit

We performed the audit according to the planned scope and timing previously communicated to you in our memorandum about planning matters on March 1, 2022.

Significant Audit Findings

Management is responsible for the selection and use of appropriate accounting policies. In accordance with the terms of our engagement letter, we will advise management about the appropriateness of accounting policies and their application. The significant accounting policies used by the Emmet County Road Commission are described in Note 1 to the financial statements. No new accounting policies were adopted and the application of existing policies was not changed during the fiscal year. We noted no transactions entered into by the Road Commission during the year for which there is a lack of authoritative guidance or consensus. There are no significant transactions that have been recognized in the financial statements in a different period than when the transaction occurred.

Accounting estimates are an integral part of the financial statements prepared by management and are based on management's knowledge and experience about past and current events and assumptions about future events. Certain accounting estimates are particularly sensitive because of their significance to the financial statements and because of the possibility that future events affecting them may differ significantly from those expected. The most sensitive estimates affecting the financial statements were:

- Management's estimate of the depreciation expense is based on estimated lives. We evaluated the key factors and assumptions used to develop the estimate in determining that it is reasonable in relation to the financial statements taken as a whole.
- Vested Employee Benefits are based on current rates which may differ from rates used at time of distribution.
- Management's estimate of the Annual Pension Contribution, Net Pension Liability and Net Value of Assets were based on actuarial assumptions and estimates.

The financial statement disclosures are neutral, consistent and clear.

Difficulties Encountered in Performing the Audit

We encountered no significant difficulties in dealing with management in performing and completing our audit.

Corrected and Uncorrected Misstatements

Professional standards require us to accumulate all known and likely misstatements identified during the audit, other than those that are clearly trivial, and communicate them to the appropriate level of management. Management had no misstatements. In addition, there were no misstatements detected as a result of audit procedures and corrected by management that were material, either individually or in the aggregate, to each opinion unit's financial statements taken as a whole.

Disagreement with Management

For purposes of this letter, a disagreement with management is a financial accounting, reporting, or auditing matter, whether or not resolved to our satisfaction, that could be significant to the financial statements or the auditor's report. We are pleased to report that no such disagreements arose during the course of our audit.

Management Representations

We have requested certain representations from management that are included in the management representation letter dated March 14, 2023.

Management Consultations with Other Independent Accountants

In some cases, management may decide to consult with other accountants about auditing and accounting matters, similar to obtaining a "second opinion" on certain situations. If a consultation involves the application of an accounting principle to the governmental unit's financial statements or a determination of the type of auditor's opinion that may be expressed on those statements, our professional standards require the consulting accountant to check with us to determine that the consultant has all the relevant facts. To our knowledge, there were no such consultations with other accountants.

Other Audit findings or Issues

We generally discuss a variety of matters, including the application of accounting principles and auditing standards, with management each year prior to retention as the governmental unit's auditors. However, these discussions occurred in the normal course of our professional relationship and our responses were not a condition to our retention.

Comments and Recommendations

Excess Expenditures Over Appropriations (Prior Year)

Public Act 621 of 1978, Section 18(1), as amended, provides that a local unit of government shall not incur expenditures in excess of the amount appropriated. In the body of the financial statements, the Road Commission's actual expenditures were in excess of amounts appropriated for certain line items as indicated on the Statement of Expenditures – Budget and Actual.

Status: Some items were under appropriated in fiscal 2022.

Uniform Accounting Procedures Manual for County Road Commissions 2022

In January 2022, the Michigan Department of Treasury, issued a revised "Uniform Accounting Procedures Manual for County Road Commissions." The provisions in the manual are effective for fiscal years ending on September 30, 2023 and thereafter. The manual contains significant changes including implementation of new governmental accounting standards and financial reporting requirements. The board and management should review the provisions included in the revised document and apply those requirements as applicable. The document is available online at treasury's website.

Uniform Chart of Accounts

In April 2017, the State released an updated Uniform Chart of Accounts. On April 20, 2020, the Michigan Department of Treasury issued a memo that established an implementation date for fiscal years ending on October 31, 2022 and thereafter. A final release of the chart of accounts was issued in November 2020 and is available at this link: http://www.michigan.gov/documents/uniformchart 24524_7.pdf. This final version follows statutory changes and reformats the document to make it more user-friendly. Treasury will provide alerts for any guidance and resources, and local units can sign up for alerts at this link:

https://public.govdelivery.com/accounts/MITREAS/subscriber/new?qsp+MITREAS 1.

Upcoming Accounting Standards

The following pronouncements of the Governmental Accounting Standards Board (GASB) have been released recently and may be applicable to the Road Commission in the near future. We encourage management to review the following information and determine which standard(s) may be applicable to the Road Commission. For the complete text of these and other GASB standards, visit www.gasb.org. If you have questions regarding the applicability, timing, or implementation, please contact us.

GASB Statement No. 96 - Subscription based Information Technology Arrangements

In May 2021, GASB issued Statement No. 96, Subscription based Information Technology Arrangements. This Statement provides guidance on the accounting and financial reporting for subscription-based information technology arrangements (SBITAs) for government end users (governments). This Statement (1) defines a SBITA; (2) established that a SBITA results in a right-to-use subscription asset – an intangible asset – and a corresponding subscription liability; (3) provides the capitalization criteria for outlays other than subscription payments, including implementation costs of a SBITA; and (4) requires note disclosures regarding a SBITA. To the extent relevant, the standards for SBITAs are based on the standards established in Statement No. 87, Leases, as amended. The Road Commission is currently evaluating the impact this standard will have on the financial statements when adopted during the 2022-2023 fiscal year.

GASB Statement No. 97 – Certain Component Unit Criteria, and Accounting and Financial Reporting for Internal Revenue Code Section 457 Deferred Compensation Plans

This standard had certain aspects impacting defined contribution pension and OPEB plans and other employee benefit plans that were effective immediately. It also clarifies when a 457 plan should be considered a pension plan or another employee benefit plan to assist in the application of GASB Statement No. 84 to these types of plans. The Road Commission is currently evaluating the impact this standard will have on the financial statements when adopted. The provisions of the statement that relate to 457 plans are effective for the Road Commission's financial statements for the year ending March 31, 2023.

Other Matters

We applied certain limited procedures to the management's discussion and analysis, schedule of funding progress, and budgetary comparison schedules, which is required supplementary information (RSI) that supplements the basic financial statements. Our procedures consisted of inquires of management regarding the methods of preparing the information and comparing the information for consistency with management's responses to our inquiries, the basic financial statements, and our knowledge we obtained during our audit of the basic financial statements. We did not audit the RSI and do not express an opinion or provide any assurance on the RSI.

We were engaged to report on the individual schedules which accompany the financial statements but are not RSI. With respect to this other information, we made certain inquires of management and evaluated the form, content, and methods of preparing the information to determine that the information complies with accounting principles generally accepted in the United States of America, the method of preparing it has not changed from the prior period, and the information is appropriate and complete in relation to our audit of the financial statements. We compared and reconciled the other information to the underlying accounting records used to prepare the financial statements or to the financial statements themselves.

Conclusion

We would like to express our appreciation, as well as that of our staff for the excellent cooperation we received while performing the audit. If we can be of assistance, please contact us.

This information is intended solely for the use of the Emmet County Road Commission, the cognizant audit agencies and other federal and state agencies and is not intended to be and should not be used by anyone other than these specified parties.

Anderson, Tackman & Company, PLC Certified Public Accountants Kincheloe, Michigan

anderson Jackman, Co. Poll

April 24, 2023